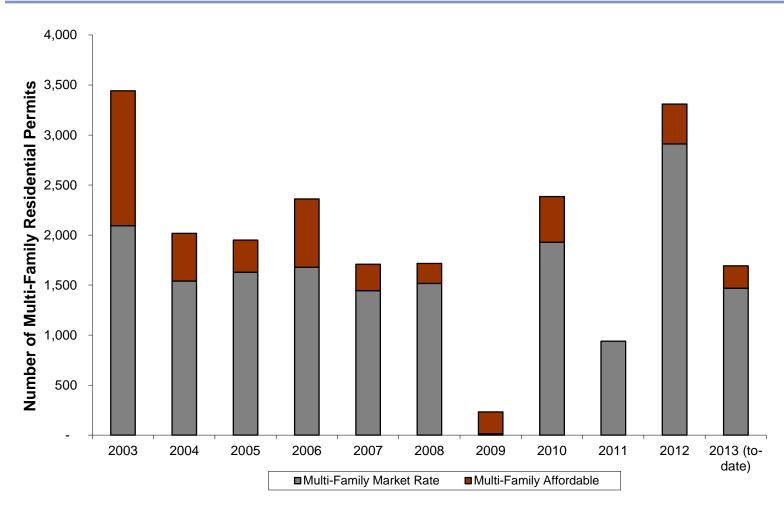
San Jose Housing Market Update Q3 2013



San José Housing Market Stabilizing

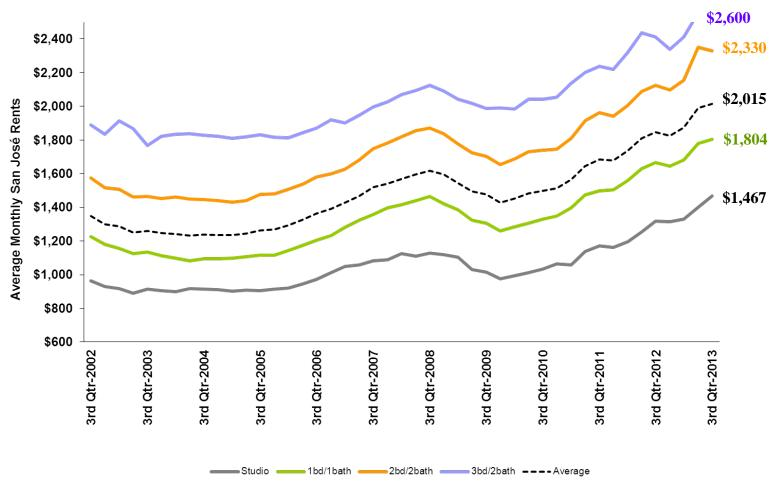
- San Jose ranks fourth in the list of the top 10 apartment markets with the most annual rent growth as of third quarter 2013. (MPF Research – Oct 2013)
- Single-family home prices stabilizing and days on market increasing; attributable to seasonal swings, rise in interest rates and higher loan qualification standards.
- Sales of homes listed at \$1.5 million or more (from Jan Sept 2013) has increased more than 26% from 2012. (MLS Listings – Sept 2013)
- Over 2,900 residential building permits were issued in San Jose in the last twelve months; approximately 8% were deed restricted affordable units; over 1/3rd of the permits were issued for projects in North San Jose.

Moderate Growth for 2013 Multi-Family Residential Permit Activity in San José



SOURCE: City of San Jose Housing Department

San José Rent Increases 9% Annually



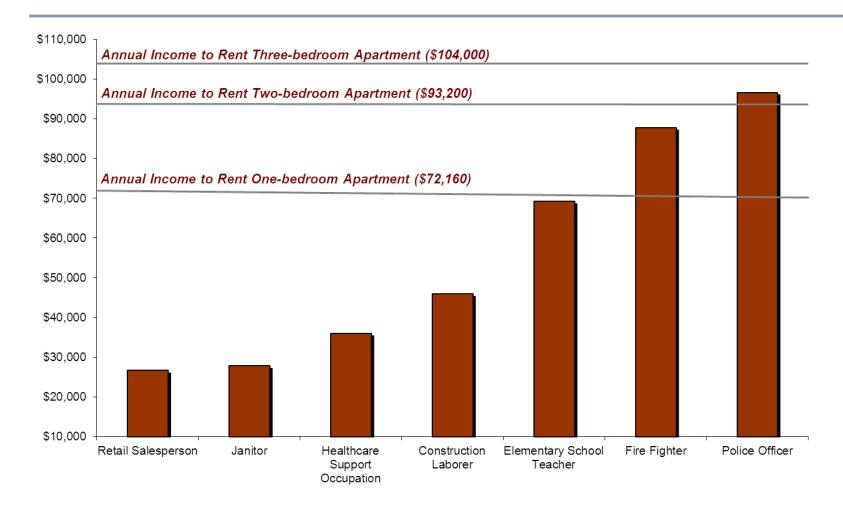
SOURCE: RealFacts - Third Quarter 2013 - Data only includes rental projects with 50 units or more

Vacancy Climbs Above the "Natural" Rate for the first time since 2009



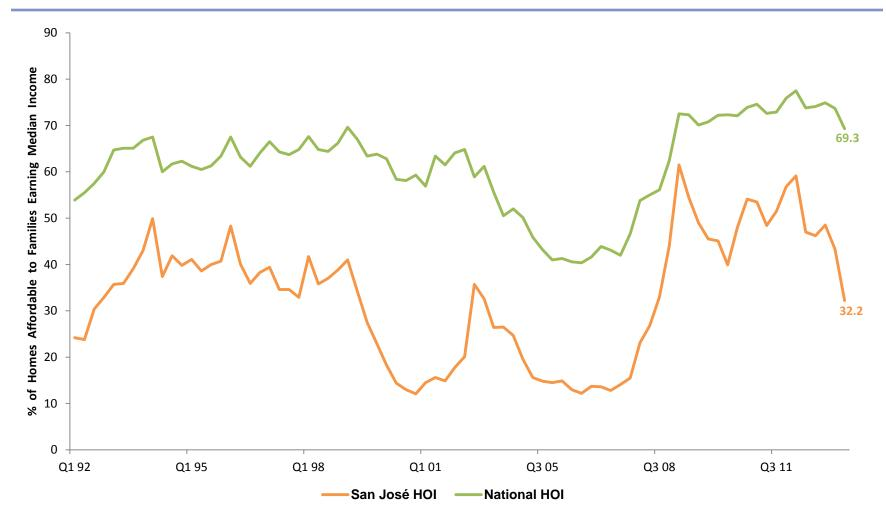
SOURCE: RealFacts Data, 3rd Quarter 2013 - Data only includes rental projects with 50 units or more

Market Rents Remain Significantly Out of Reach for San Jose's Working Class



SOURCE: Employment Development Department (EDD) - 2013 1st Quarter Wages, Income to rent calculation assumes rent is at 30% of income

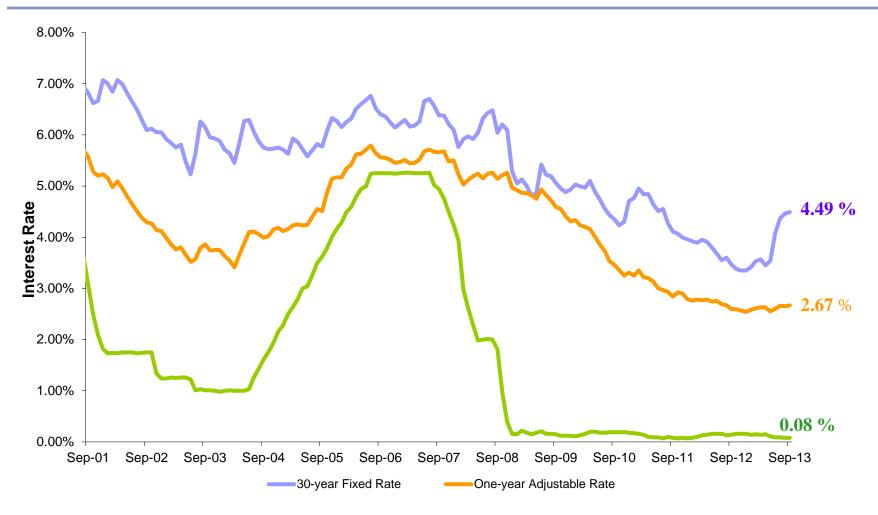
Housing Opportunity Index (HOI) Declines in San José Due to Market Recovery



SOURCE: National Association of Home Builders

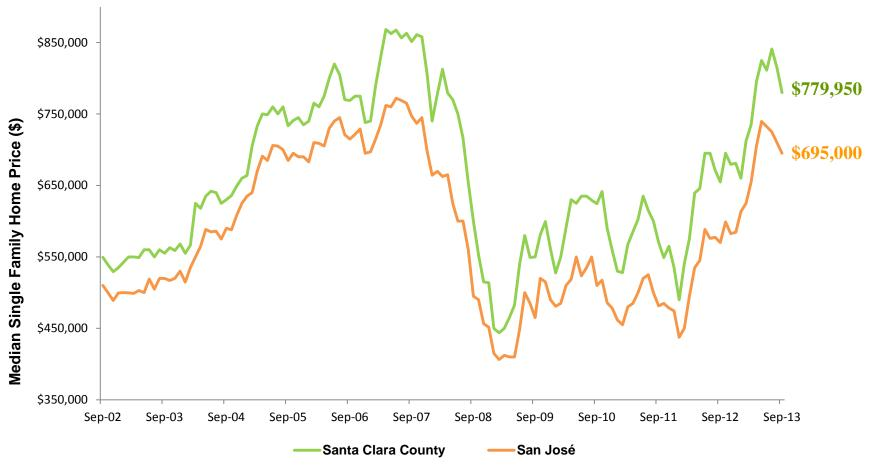


Mortgage Rates Increase, but Still Relatively Low Historically



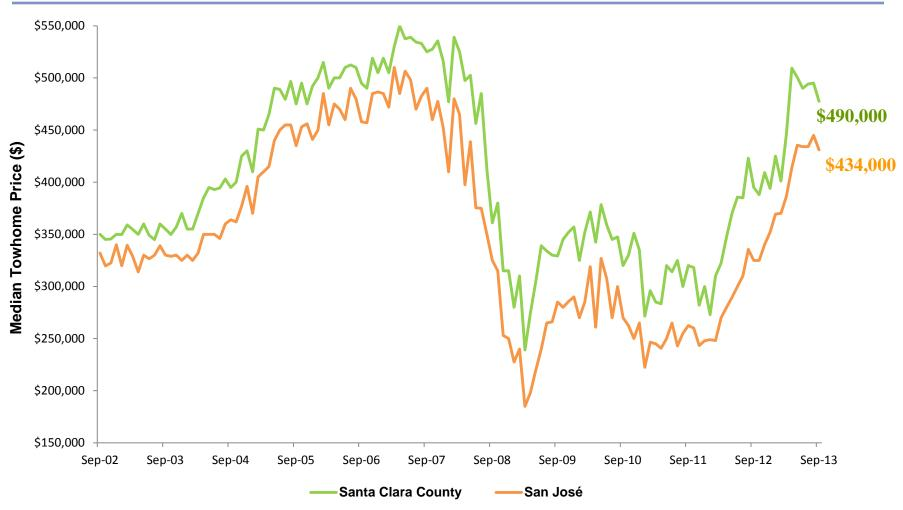
SOURCE: Federal Reserve, Freddie Mac Primary Mortgage Market Survey

Single-Family Median Price Up 22% YoY in San José, Drops 5% from Prior Quarter



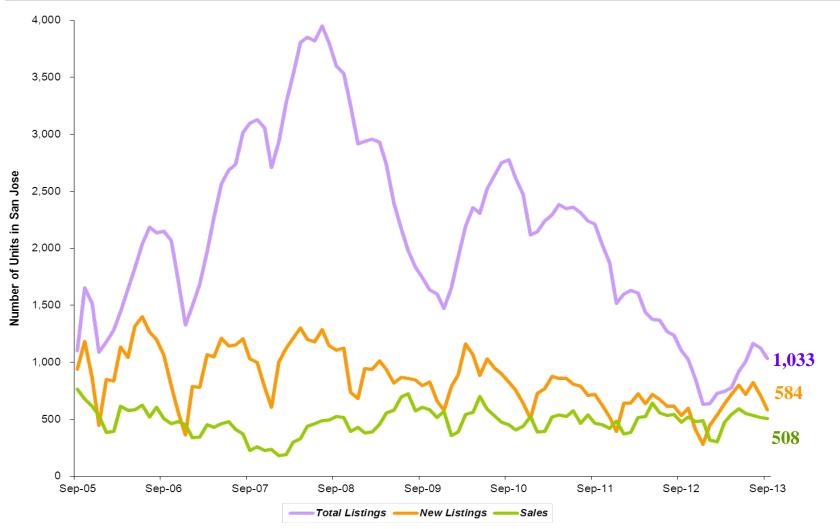
SOURCE: Santa Clara County Association of Realtors, MLS Listings Sept 2013

Townhome/Condo Price Up 33% YoY in San José, but Slowing from Prior Quarter



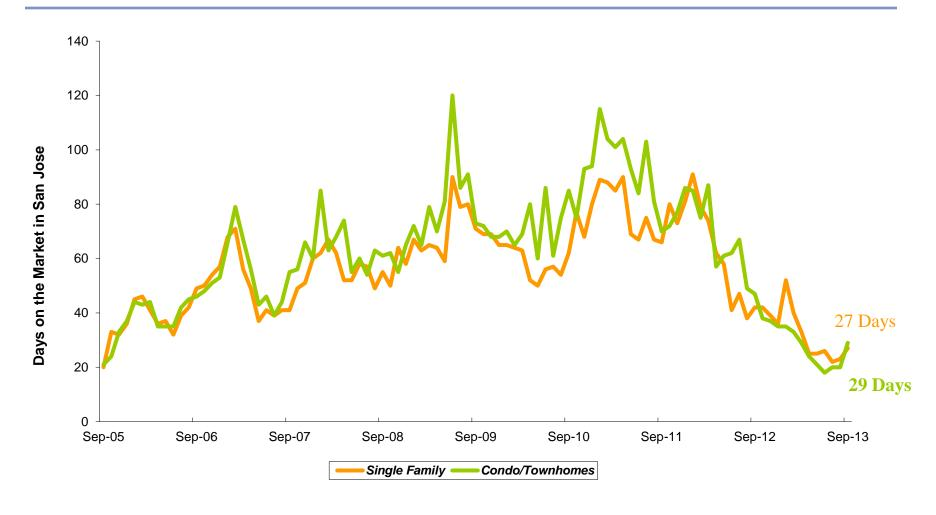
SOURCE: Santa Clara County Association of Realtors, MLS Listings - Sept 2013

YoY Sales up 6%, YoY Listings Down 6%



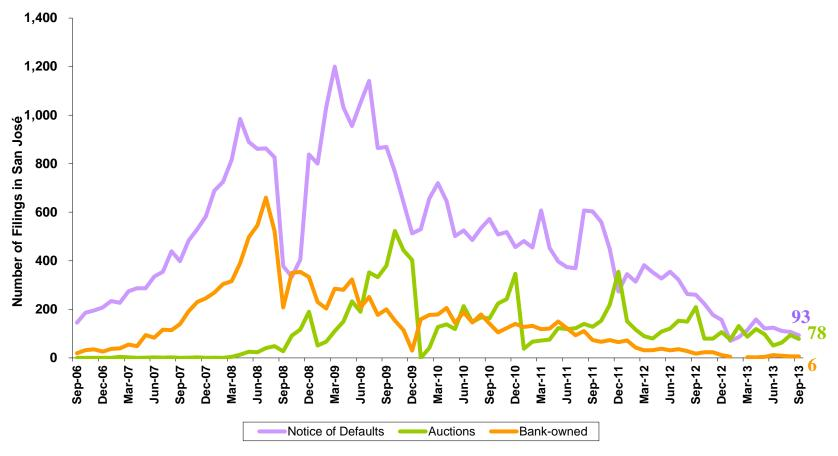
SOURCE: Santa Clara County Association of Realtors, MLS Listings - Sept 2013

Days on Market At 2005 Levels



SOURCE: Santa Clara County Association of Realtors, MLS Listings - Sept 2013

Foreclosure Filings Near Pre-Recession Levels



SOURCE: San Jose - Foreclosure Radar - Sept 2013